Dental Care for Older Americans

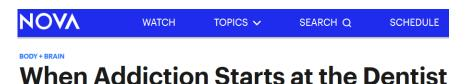
Data Update

Marko Vujicic, PhD Chief Economist & Vice President Health Policy Institute

The ADA Health Policy Institute



The ADA Health Policy Institute



BY TERESA CARR WEDNESDAY, OCTOBER 17, 2018 NOVA NEXT



The Upshot Ehe New Hork Times

THE NEW HEALTH CARE

Medicare Doesn't Equal Dental Care. That Can Be a Big Problem.



Chew on this: Dental coverage gives protection within limits



Education Doesn't Solve the Gender Pay Gap



Stopped flossing? Teeth still vital to overall health

By Susan Souttl and Carina Storrs, CNN

Updated 3:46 PM ET. Wed August 3: 2016



Forbes

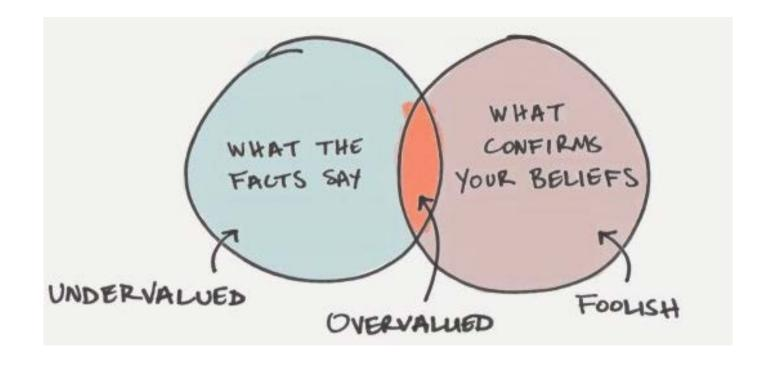
Why Some Millennials Aren't Smiling: Bad Teeth Hinder 28% In Job Search

How We Process Data

Hidden **Tribes:** A Study of America's Polarized Landscape

"We have become a set of tribes, with different codes, values, and even facts. In our public debates, it seems that we no longer just disagree. We reject each other's premises and doubt each other's motives. We question each other's character. We block our ears to diverse perspectives."

How We Process Data



Today

- Dental care use
- Oral health and well-being
- Dental care financing
- Barriers to dental care
- A useful lesson from the ACA

New from HPI

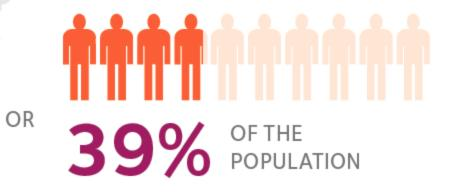
THE DENTAL INDUSTRY IS ENTERING A "NEW NORMAL" THAT IS CHARACTERIZED BY A GROWING NUMBER OF DENTISTS, SHIFTING PRACTICE CONFIGURATIONS, AND AN EVOLVING PATIENT LANDSCAPE.

www.ada.org/hpi



Dental Care Utilization

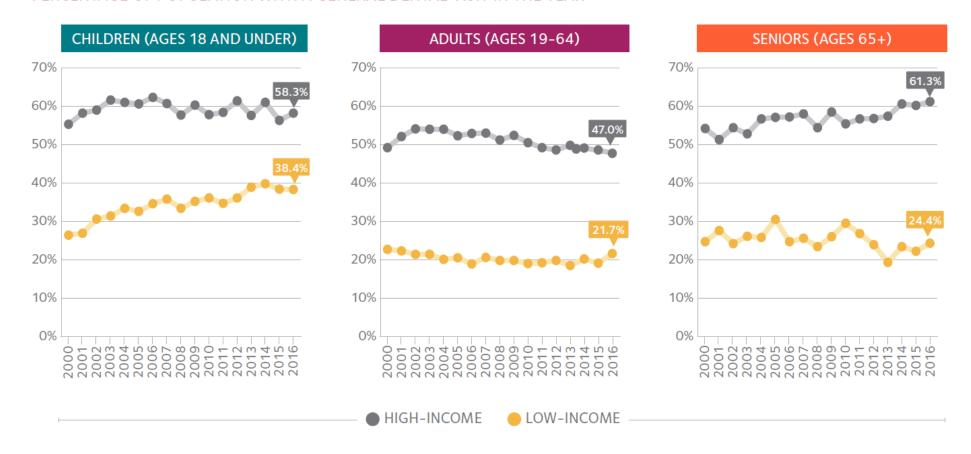




VISITED A GENERAL DENTIST IN 2016

Dental Care Utilization

PERCENTAGE OF POPULATION WITH A GENERAL DENTAL VISIT IN THE YEAR



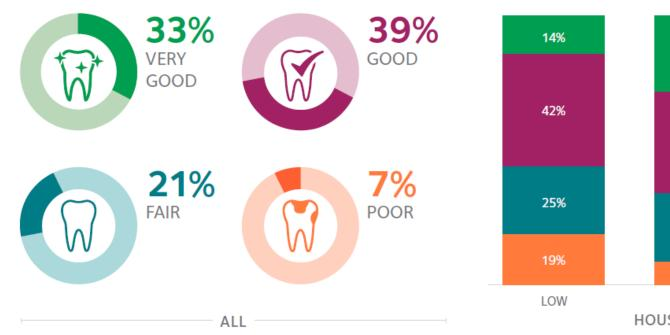
Oral Health and Well-Being

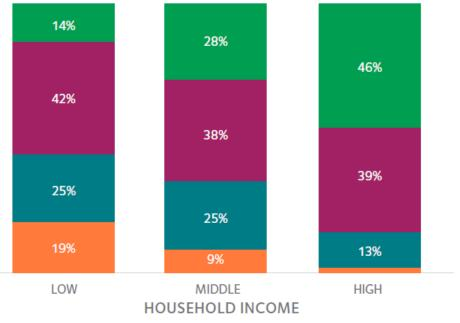
PREVALENCE OF UNTREATED CARIES



Oral Health and Well-Being

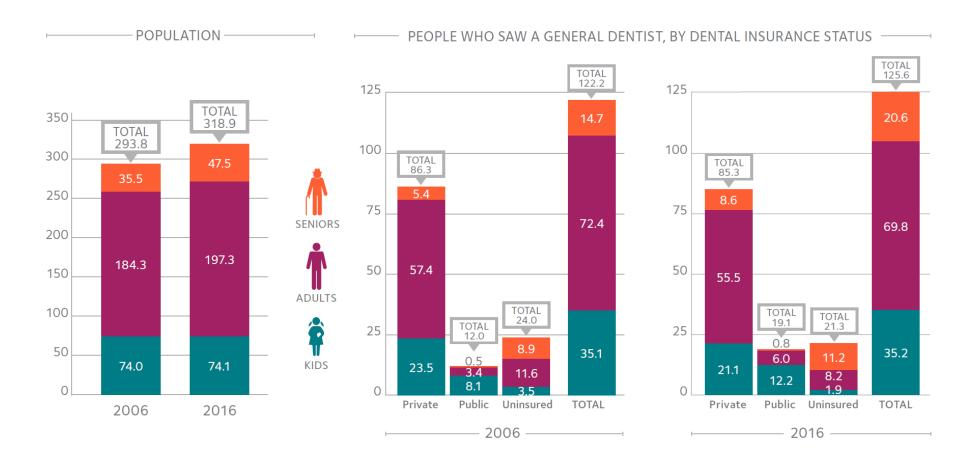
OVERALL CONDITION OF MOUTH AND TEETH AMONG SENIORS



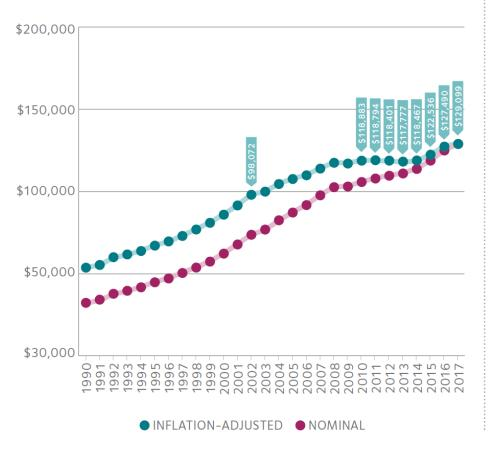


Dental Care Utilization

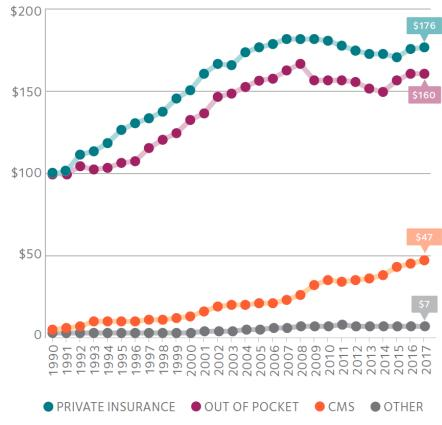
BREAKDOWN OF THE NUMBER OF AMERICANS VISITING A GENERAL PRACTITIONER DENTIST (IN MILLIONS)



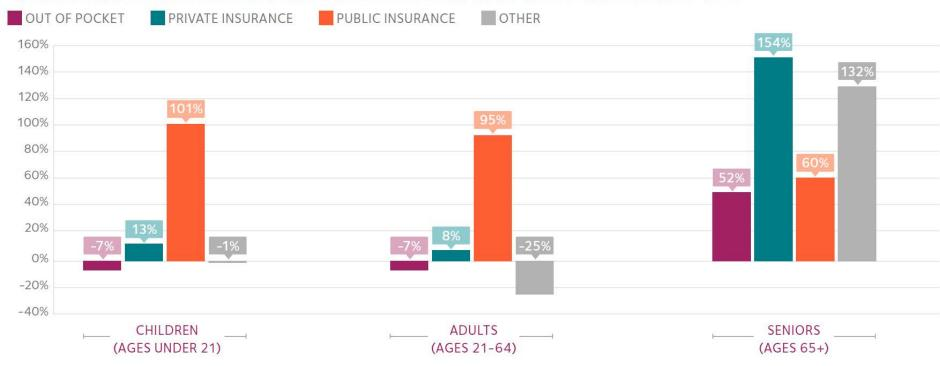
NATIONAL DENTAL SPENDING (MILLIONS)



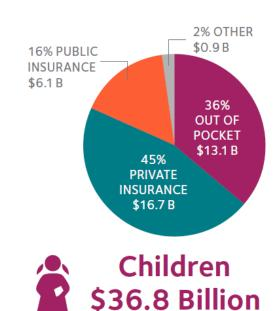
NATIONAL DENTAL SPENDING PER CAPITA BY SOURCE OF FINANCING (INFLATION-ADJUSTED)



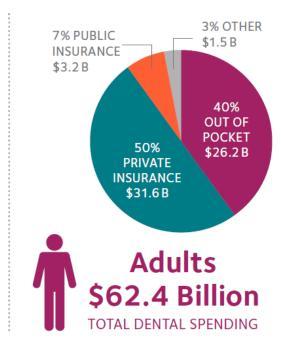
PERCENTAGE CHANGE IN DENTAL SPENDING (INFLATION-ADJUSTED 2016 DOLLARS), 2006-2016

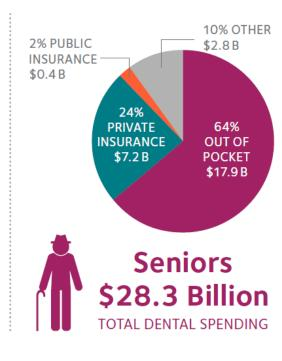


BREAKDOWN OF DENTAL SPENDING BY AGE AND SOURCE OF PAYMENT, 2016

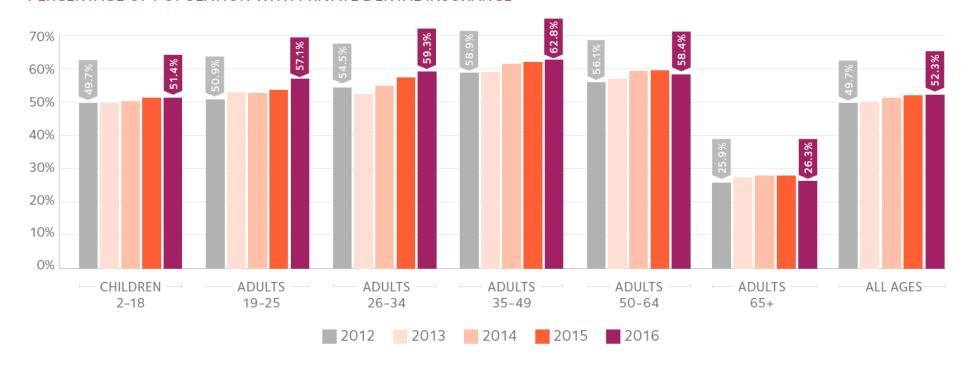


TOTAL DENTAL SPENDING



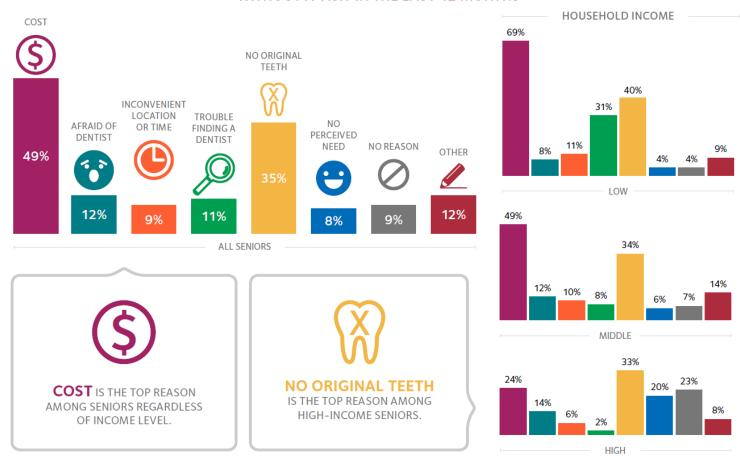


PERCENTAGE OF POPULATION WITH PRIVATE DENTAL INSURANCE



Barriers to Dental Care

REASONS FOR NOT VISITING THE DENTIST MORE FREQUENTLY AMONG SENIORS WITHOUT A VISIT IN THE LAST 12 MONTHS

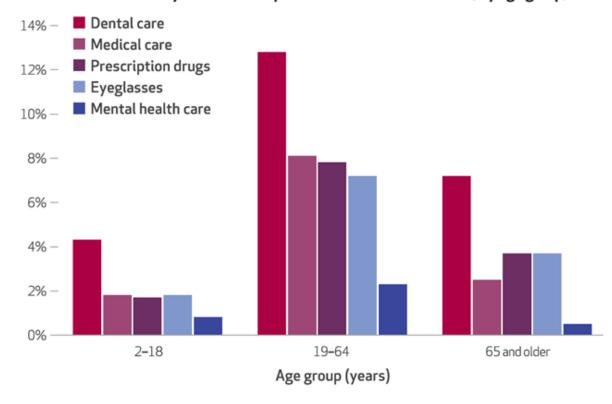


Barriers to Dental Care




EXHIBIT 1

Percentages of National Health Interview Survey respondents who did not get selected health care services they needed in the past 12 months because of cost, by age group, 2014



SOURCE Authors' analysis of data for 2014 from the National Health Interview Survey. **NOTES** The sample consisted of 50,077 respondents. For all age groups, the difference between dental care and medical care not obtained was significant (p < 0.05).

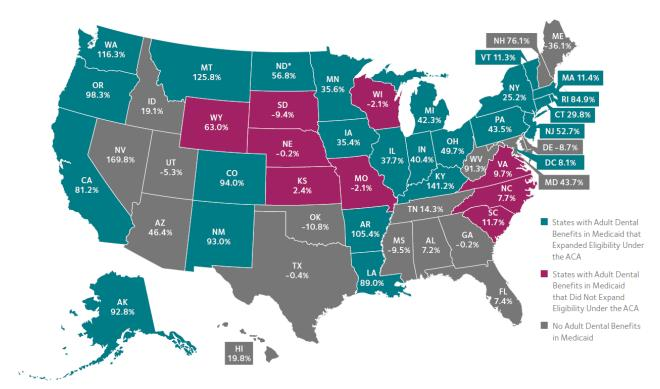
Lessons from Insurance Expansions



GAINED DENTAL BENEFITS

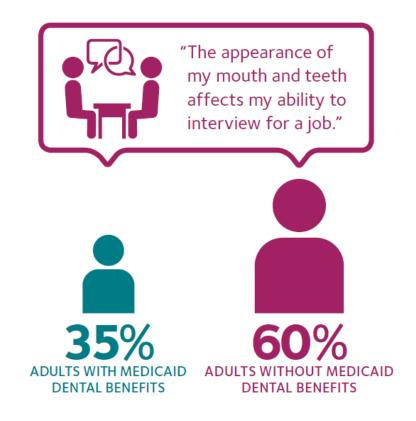
through Medicaid expansion or Medicaid policy changes following passage of the Affordable Care Act through 2017.

PERCENTAGE CHANGE IN THE NUMBER OF ADULTS WITH MEDICAID DUE TO THE AFFORDABLE CARE ACT



Lessons from Insurance Expansions

Medicaid expansion under the ACA led to a 3-6 percentage point increase in dental care use among lowincome adults.



Thank You



ADA.org/HPI

hpi@ada.org



ADA American Dental Association®